




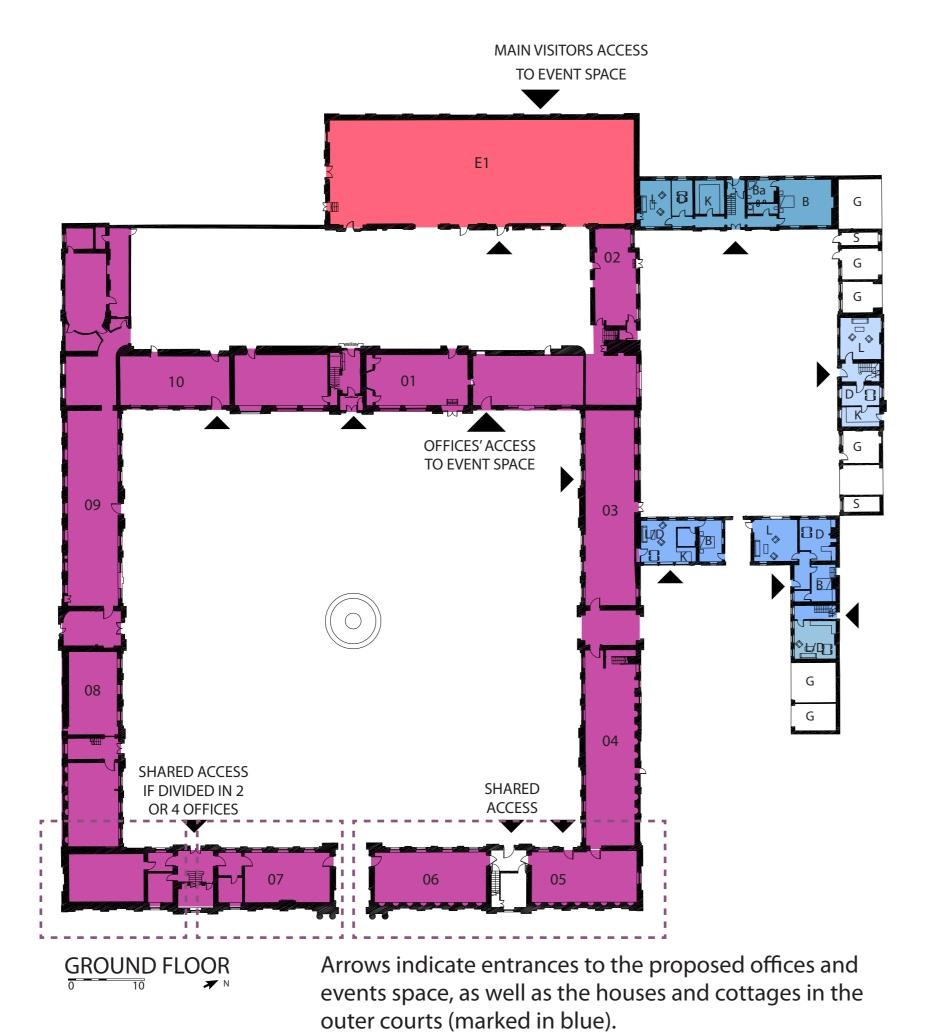
## OFFICES

Adaptation to small offices involves the least alterations to the listed buildings, both externally and internally. Small offices (90 – 450 square metres) provide flexible space which does not rely on a single large occupant whose requirements will change over time. The 1960s additions filling in the courtyard between the stables and the riding school (marked in pink) will be removed.


## **HOUSES**

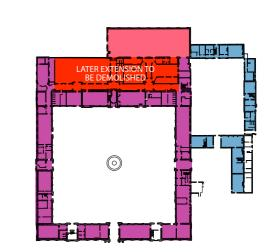
In the side courts five houses and cottages of varying size will be created. These will have a very attractive outlook onto paved courts with the potential for private gardens behind.











WENTWORTH WOODHOUSE

THE STABLE COURT
WILL BE CONVERTED AS OFFICES FOR SMALL BUSINESSES